Partition-Mounted Combination Units

5367 TECH DATA

TP Dispenser & Napkin Disposal

For end-wall installation.

Dispenses two rolls of toilet paper.

Wall Opening: 16" \times 18 \(^5/8\) \times 4\(^1/4\) (405 \times 475 \times 110 mm) Suggested Mounting Height: 30" from bottom of unit to floor;

Barrier-Free, 15" (760 & 380 mm)

Also Available:

5367-SM

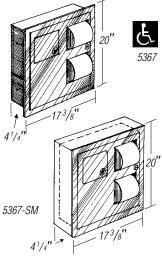
Surface Mounted

Similar to 5367, but with stainless steel collar for surface mounting.

Suggested Mounting Height:

30" from bottom of unit to floor (760mm)





TECH DATA 5310-SCR

Toilet Seat Cover Dispenser

Surface-mounted with capacity of 250 single or half-fold covers.

(416 x 292 x 54mm)



TECH DATA 5369

TP Dispenser & Napkin Disposal, **Dual Access**

Mounts centered through partition usable by both sides but serviced from one side. Dispenses four rolls of toilet paper.

Partition Opening: $15^{1/2}$ " X $18^{1/4}$ " (395 x 465 mm)

Suggested Mounting Height: 25¹/₂" from bottom of unit to floor (650 mm)

Also Available:

5369-HC

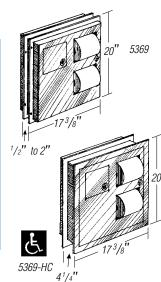
Dual-Access HC

Similar to 5369, but one side mounts flush to partition of barrier-free side to allow for grab bar. Both sides are usable but serviced from one side.

Suggested Mounting Height:

15" from bottom of unit to floor (380mm)





Toilet Seat Cover Dispensers TECH DATA 5310

Stainless Steel Toilet Seat Cover Dispenser

Surface-mounted with capacity of 250 single or half-fold covers. Type 304 stainless steel; 22 gauge satin finish.

Overall Size:

15 ³/₄" x 11" x 1 ⁷/₈" (400 x 279 x 48mm)



Chrome-Plated Steel

Overall Size: $16\frac{3}{8}$ " x $11\frac{1}{2}$ " x $2\frac{1}{8}$ "



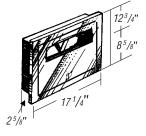
TECH DATA 5315

Stainless Steel **Recessed Toilet Seat Cover Dispenser**

Similar to 5310 but larger capacity and recess-mounted. Capacity 500 single or half-fold paper seat covers.

Wall Opening: 15 3/4" x 11" x 1 7/8" (400 x 279 x 48mm) Suggested Mounting Height: 48" from bottom of unit to floor; barrier-free, 32" (1220 x 815 mm)





Dryers

TECH DATA Push-Button Hand Dryer

Surface-mounted dryer has maintenance-free brushless motor and a 10-year warranty. Air nozzle revolves 360°, providing easy hand and face drying. Die cast zinc alloy cover is white epoxy. Operates for 30 seconds. 110-120V.

Overall Size: 10 3/4" x 8" x 7" (273 x 203 x 178 mm)



TECH DATA 5951 **Sensor Hand Dryer**

Automatic dryer activates when hands are placed under the air outlet sensor zone. Surface mounted dryer has ten-year warranty against defects in materials or workmanship. Cover is heavy-duty cast aluminum with white epoxy enamel. 115-240V.

Overall Size: 113/8" W x 117/32" H x 37/8" D (289 x 285 x 99mm)



