


Roll Paper Towel Dispenser

Heavy duty aluminum casting, satin finish. Molded plastic spindle has concealed locking device which prevents theft of paper towels and spindle. Accommodates standard perforated paper towel rolls up to 6" in diameter (152 mm). Limited rocking controls delivery.

Overall Size:

13" wide x 4 ⁷/8" projection (330 x 124 mm)

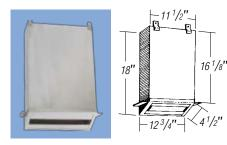


5330

Recessed Towel Dispenser

Dispenses 600 C-fold or 800 multi-fold paper towels. Towel dispenser is concealed behind mirror or wall; only towel tray is visible. Cabinet is provided with two push-up flaps for bottom filling of paper towels.

Wall Opening: 11³/₄" x 18¹/₄" x 4¹/₂" (300 x 465 x 115 mm)



Type 304 stainless steel satin finish unless otherwise noted.

Napkin/Tampon Vendors & Disposals

5100 TECH DATA Surface-Mounted Napkin/Tampon Vendor

Capacity: 30 napkins, 27 tampons. Coinage is 25¢.

Overall Size: 113/4" x 261/8" x 61/2" (298x6634x165mm)

Not Shown:

5110 TECH DATA

Recess-Mounted

Similar to 5100 but recessed mounted.

Wall Opening: $12 \frac{1}{2}$ " x $26 \frac{5}{8}$ " x Depth from 1" to 6" (317 x 676 x 25-152mm).



5140 **TECH DATA** Surface-Mounted Napkin Disposal

Similar to 5142, but surface mounted.

Overall Size: 11" x 15 ¹/₄" x 4" (279 x 387 x 102 mm) **Suggested Mounting Height:** 16" from bottom of unit to floor (406 mm)

Not Shown: **5140-L** Similar to 5140 but has tumbler lock.





5115 Recess-Mounted Sanitary Napkin/Tampon Vendor & Disposal

Designed for one-toilet washrooms; dispenses 15 napkins and 23 tampons. Unit has two dispensing mechanisms; removable disposal which can be emptied without opening dispenser unit. Self-closing door. Coinage is 25¢.

Wall Opening: 16" x 42" x 4¹/₄" (406 x 1070 x 110 mm)

Suggested Mounting Height: 24" from bottom of unit to floor; barrier-free, 17" (610 & 430 mm)





5134 **TECH DATA** Surface-Mounted Napkin Disposal

7 ¹/₂" x 10" x 3 ⁷/₈" (191 x 254 x 98 mm)



5135 **TECH DATA** Surface-Mounted Napkin Disposal with Shelf

5134 with 8" long shelf (203 mm).



5152 **TECH DATA** Partition-Mounted Napkin Disposal, Dual Access

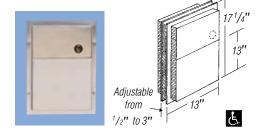
Serves two compartments. Receptacle removable from one side for servicing and locks to back of cabinet with stainless steel clips. Self-closing doors on each side.

Partition Opening: $11^{3}/8'' \times 15^{5}/8''$ (290 × 400 mm) Suggested Mounting Height:

16" from bottom of unit to floor (406 mm)

Not Shown: 5152-L

5152-L Similar to 5152 but has tumbler lock.



SPOSAL

E.



5142 **TECH DATA** Recess-Mounted Napkin Disposal

Similar to 5152, but recessed for side wall installation.

 Wall Opening:

 11 ¼" x 15 ¾" x 4 ¼" (285 x 400 x 108 mm)

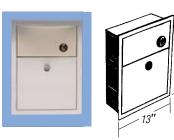
 Suggested Mounting Height:

 16" from bottom of unit to floor (406 mm)

Not Shown:

5142-L

Similar to 5142 but has tumbler lock.



installation.