Towel Dispensers & Waste Receptacles

5210-H-15

TECH DATA

Recessed Roll Paper Towel Dispenser and Waste Receptacle

Dispenses rolls 8" or 9" wide (205-230 mm) 800 feet long in preset lengths: $2^{1}/2^{"}$, 4" or 5" per stroke (65, 100 or 125 mm).

Removable waste receptacle is 15 gallons (57 L).

Wall Opening:

 $15\frac{3}{4}$ " X $54\frac{1}{2}$ " X $10\frac{1}{4}$ " (400 x 1384 x 260 mm)

Suggested Mounting Height:

20" from bottom of unit to floor; barrier-free, 6" (510 & 150 mm).

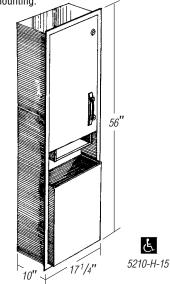
Not Shown:

5210-H-15-S6

Model 5210-H-15 with stainless steel collar for semi-recessing in 4" (102 mm) walls.

5210-H-15-S10 - Model 5210-H-15 with stainless steel collar for surface mounting.





5210-P-14

TECH DATA

Semi-Recessed Roll Paper Towel Dispenser and Waste Receptacle

Dispenses rolls 8" or 9" wide (205-230 mm) 800 feet long in preset lengths: 21/2", 4" or 5" per stroke (65, 100 or 125 mm). Removable waste receptacle is 14 gallons (53 L)...

22 Gauge type 304 stainless steel satin finish unless otherwise noted. Doors have full-length stainless steel piano hinges and tumbler locks.

Wall Opening: $15\sqrt[3]{4}$ " x $54\sqrt[1]{2}$ " x $4\sqrt[1]{4}$ " (400 x 1384 x 110 mm)

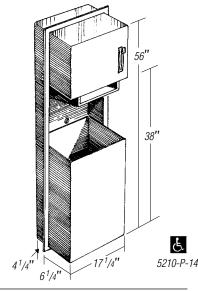
Suggested Mounting Height:

16" from bottom of unit to floor; barrier-free, barrier-free wheelchair accessible side reach, 4" (405 & 102 mm)

Not Shown:

5210-P-14-S4 Model 5210-P-14 with stainless steel collar for surface mounting.





TECH DATA 5202-12

Recessed Waste Receptacle

Removable 12 gallon (46 L) receptacle locks into cabinet. 4" Projection / 4" Recess.

Wall Opening:

15³/₄" X 29" X 4 ¹/₄" (400 x 740 x 108mm)

Suggested Mounting Height:

12" from bottom of unit to floor (305mm).

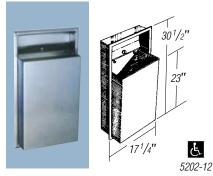
Not Shown:

5202-D-12

- Model 5202-12 with ¹/2" Projection and 7 ¹/2" Recess

5202-12-S4 -

Model 5202-12 with stainless steel collar for surface mounting.



TECH DATA 5203

Recessed Waste Receptacle

Self-closing panel covers receptacle opening. Removable stainless steel waste container. Capacity: 3 gallon (11.4 L).

Wall Opening:

12 3/4" x 26 1/2" x 4 1/4" (324 x 673 x 108 mm)

Suggested Mounting Height:

20" from bottom of unit to floor; barrier-free, 18" (510 & 460 mm).



5210-E

Recessed Roll Paper Towel Dispenser

Dispenses rolls 8" or 9" wide (205-230 mm) 800 feet long in preset lengths: 21/2", 4" or 5" per stroke (65, 100 or 125 mm).

Wall Opening:

15 3/4" X 18 1/2" X 9 5/8" (400 x 470 x 245mm)

Not Shown

5210-E-S6 - Model 5210-E with stainless steel collar for semi-recessing in 4" walls (102 mm).

5210-E-S9 - Model 5210-E with stainless steel collar for surface mounting.



