hower rod tubing is available in either stainless steel type 304 or brass alloy CDA 274 in a variety of diameters and gauges. To minimize scratches, fingerprints and watermarks, satin finish is recommended for either metal. Economy shower rods are available in bright mill finish aluminum.

Standard lengths of tubing for shower rods

(custom lengths readily available)

36" (914mm) 42" (1067mm)

48" (1219mm) 60" (1524mm) 72" (1829mm) 84" (2134mm)

96" (2438mm)

Stainless steel shower rods are available in satin or bright finish. The top rod features Q/CS-1 Series with 11/4" O.D. satin tubing and round concealed screw flanges, SC Nylon shower curtain in white and SC-HX stainless steel hooks. The bottom rod features S-1060/SH-1 Series with 1" O.D. bright finish slotted rod tubing with chrome plated steel hooks, exposed screw flanges and SCFR Flame-Resistant shower curtain in oatmeal.

Brass Shower Rod Tubing Model Numbers

	Finish	18 ga. (1.2mm) Satin	18 ga. (1.2mm) Bright	20 ga. (.9mm) Satin	20 ga. (.9mm) Bright	28 ga. (.4mm) Bright	24 ga. (.6mm) Bright	16 ga. (1.7mm) Satin	16 ga. (1.7mm)	18 ga. (1.2mm)	18 ga. (1.2mm)
						TECH DATA	TECH DATA		Bright	Satin	Bright
Tubing Diameter		S-106(49)	S-106(49)/B	S-106(35)	S-106(35)/B	S-106(15)/B Lockseam	S-1060(22)/B 60" Slotted Rod (hooks included)	S-106(62)/SB	S-106(62)/BB	S-106(49)/SB	S-106(49)/BB
	11/4"	Q-106(49)	Q-106(49)/B	Q-106(35)	Q-106(35)/B	N/A	N/A	Q-106(62)/SB	Q-106(62)/BB	Q-106(49)/SB	Q-106(49)/BB

Stainless Steel Shower Rod Flances

Base Plate = 14 gauge, Cover = 20 gauge (2.1 & .9mm) except where noted. Screws not included. Please see page 23 for fasteners.



Round Exposed Screw

S-SH-1 - 1" Satin S/S **Q-SH-1** - 1½" *Satin S/S* **S-SH-1/B** - 1" Bright S/S

1" or $1\frac{1}{4}$ " $_{20 \text{ ga.}}$ 3" (76mm) **Q-SH-1/B** - 11/4" Bright S/S



Neo-Angle Round Exposed Screw

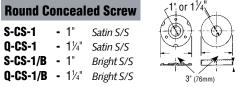
S-SH-45 - 1" Satin S/S **Q-SH-45** - 1½" Satin S/S **S-SH-45/B** - 1" Bright S/S **Q-SH-45/B -** 11/4" Bright S/S



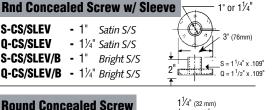
TECH DATA

Round Concealed Screw

0-CS-1 - 1½" Satin S/S **S-CS-1/B** - 1" Bright S/S **Q-CS-1/B** - 1¹/₄" Bright S/S

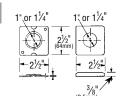


S-CS/SLEV - 1" Satin S/S **Q-CS/SLEV** - 1½" Satin S/S **S-CS/SLEV/B** - 1" Bright S/S **Q-CS/SLEV/B** - 1½" Bright S/S



Square Concealed Screw S-FS-1 - 1" Satin S/S

Q-FS-1 - 1½" Satin S/S **S-FS-1/B** - 1" Bright S/S **Q-FS-1/B** - 1½" Bright S/S

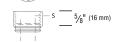




Round Concealed Screw Internally threaded sleeve screws onto the base

Economy Shower Rods

that is attached to wall. Set screw on one end. **S-SH-2** - 1" Satin Chrome Brass



Brass Shower Rod Flanges

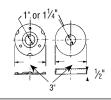
Base Plate = 14 gauge, Cover = 20 gauge (2.1 & .9 mm) except where noted.



Round Concealed Screw

S-CS-1/SB - 1" Satin **Q-CS-1/SB** - 11/4" Satin S-CS-1/BB - 1" Bright

S-CS-1/BB - 1" Bright



Adjustable Twist-In Flange

No screws necessary to install. Twists clockwise to tighten to wall.

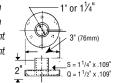
S-SH-5/Z - 1" Bright Chrome Zamac S-SH-5/P- 1" Bright Chrome





Round Concealed Screw with Sleeve

S-CS-SLEV/PLSB - 1" Plated Satin **Q-CS-SLEV/PLSB** - 1½" Plated Satin S-CS-SLEV/PLBB - 1" Plated Bright **S-CS-SLEV/PLBB** - 1" Plated Bright



Aluminum Shower Rod Tubina

1" x .015 (28 ga.) Bright Mill Finish S-106(15)/A @ 60" S-106(15)/A @ 72"

Ceiling Supports and 90° Shower Rods

Sleeve Ceiling Support

S-C-7 - 1" Dia. 0-C-7 - 11/4" Dia

Recommended for rods over 60". Standard height is 12": custom heights available. Requires two shower curtains. Movable sleeve fits over shower rod tubing. Concealed screw CS-1 flange, all welded construction. Satin finish is standard; add suffix /B for bright finish. Not available in brass.



"J" Ceiling Support S-C-8 - 1" Dia.

Recommended for rods over 60" Standard height is 12": custom heights available. Allows one shower curtain to be used, but only with PC-HX hooks. Available for 1" tubing only (25mm). Saddle attaches to shower rod with two set screws. For stainless

steel, diamond-shaped 14 gauge flange is welded to $\frac{1}{4}$ " rod (2.1 x 6.4 mm). For brass, rectangular 12 gauge flange is welded to $\frac{1}{4}$ " rod (2.8 x 6.4 mm).

3060/C-7 **Corner Shower Curtain Rod** with Sleeve Ceiling Support **S-3060/C-7** - 1" Dia. **TECH DATA Q-3060/C-7** - 1¹/₄" Dia.

Movable ceiling support with sleeve requires two shower curtains. Includes welded CS-1 at each end and ceiling. Modifications of all kinds are available from the basic 30" x 60" design (762x1524mm). including different dimensions for legs or ceiling height, custom radii



SHOWER

RODS

CURTAINS

S-3060/C-7 with SC nylon curtains in red.

3060/C-8 **Corner Shower Curtain Rod** with "J" Ceiling Support S-3060/C-8 - 1" Dia.

Same as 3060/C-7 except underslung ceiling support is welded to tubing, allowing one shower curtain to be used (requires PC-HX hooks) Shipped in components to prevent damage in transit.



S-3060/C-8/BB with SC nylon curtain in navy

Shower Curtains and Hooks

TSM curtains are available in three materials: Vinyl, Flame-Resistant and Nylon. Custom widths and heights are available. Specify curtains from 6" to 12" (152-305mm) wider than curtain rod. White is standard. Weights are sewn into the bottom hem of the nylon curtains (not necessary for vinyl or flame-resistant.)

Width		Height	Hooks Required
36"	Χ	72"	7
42"	Х	72"	8
48"	Х	72"	9
60"	Х	72"	11
72"	Х	72"	13
84"	Χ	72"	15

TECH DATA

SC-HX

Steel

Stainless

Type 304 stainless steel

wire, satin finish.

tsm

TECH DATA **Vinyl Curtain**

Vinyl film .008 mil. Anti-bacterial and flameretardant. White (standard). Translucent and Almond.

SCV-36 - 36" x 72" SCV-42 - 42" x 72" **SCV-48** - 48" x 72" **SCV-60** - 60" x 72" SCV-72 - 72" x 72" **SCV-84** - 84" x 72"

PC-HX TECH DATA

Pear-shaped polystyrene

White (standard), Clear,

Wheat, Navy, Slate Blue,

Forest Green, Maroon

Plastic

and Black.

hook

Fits 1" or 11/4" O.D.

TECH DATA SCFR Flame-Resistant Curtain

SC TECH DATA **Nylon Curtain**

Vinyl-laminated fiberglass with flame, static, bacteria and mildew resistance. White (standard), Oatmeal and Arabian Beige.

SCFR-36 - 36" x 72" SCFR-42 - 42" x 72" **SCFR-48** - 48" x 72" SCFR-60 - 60" x 72" **SCFR-72** - 72" x 72" **SCFR-84** - 84" x 72"

White (standard), Maize, Gold, Orange, Red, Hunter Green, Royal Blue and Black

Nylon shell cloth 150 denier.

SC-36 - 36" x 72" SC-42 - 42" x 72" SC-48 - 48" x 72" SC-60 - 60" x 72" SC-72 - 72" x 72" **SC-84** - 84" x 72"



PC-HX-R TECH DATA **Plastic**

Same as PC-HX except round. White (standard), Clear, Almond, Light Blue, Slate Blue, Dark Blue, Seafoam Green, Forest Green, Pink, Rose, Raspberry, Maroon, Melon and Black.





Fits 1" O.D.