# Towel Dispensers & Waste Receptacles

22 Gauge type 304 stainless steel satin finish unless otherwise noted. Doors have full-length stainless steel piano hinges and tumbler locks.

#### 5210-H-15

# **Recessed Roll Paper Towel Dispenser** and Waste Receptacle

Dispenses rolls 8" or 9" wide (205-230 mm) 800 feet long in preset lengths:  $2^{1}/2^{"}$ , 4" or 5" per stroke (65, 100 or 125 mm).

Removable waste receptacle is 15 gallons (57 L).

#### Wall Opening:

 $15\frac{3}{4}$ " X  $54\frac{1}{2}$ " X  $10\frac{1}{4}$ " (400 x 1384 x 260 mm)

#### **Suggested Mounting Height:**

20" from bottom of unit to floor; barrier-free, 6" (510 & 150 mm).

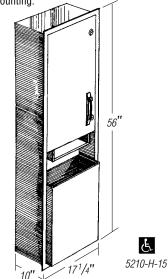
Not Shown:

5210-H-15-S6

Model 5210-H-15 with stainless steel collar for semi-recessing in 4" (102 mm) walls.

**5210-H-15-S10** - Model 5210-H-15 with stainless steel collar for surface mounting.





#### 5210-P-14

## **Semi-Recessed Roll Paper Towel Dispenser** and Waste Receptacle

Dispenses rolls 8" or 9" wide (205-230 mm) 800 feet long in preset lengths: 21/2", 4" or 5" per stroke (65, 100 or 125 mm). Removable waste receptacle is 14 gallons (53 L)...

**Wall Opening:**  $15\sqrt[3]{4}$ " x  $54\sqrt[1]{2}$ " x  $4\sqrt[1]{4}$ " (400 x 1384 x 110 mm)

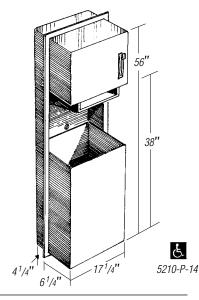
#### Suggested Mounting Height:

16" from bottom of unit to floor; barrier-free, barrier-free wheelchair accessible side reach, 4" (405 & 102 mm)

Not Shown:

5210-P-14-S4 Model 5210-P-14 with stainless steel collar for surface mounting.





# 5202-12 **Recessed Waste Receptacle**

Removable 12 gallon (46 L) receptacle locks into cabinet. 4" Projection / 4" Recess.

## Wall Opening:

15<sup>3</sup>/<sub>4</sub>" X 29" X 4 <sup>1</sup>/<sub>4</sub>" (400 x 740 x 108mm)

### **Suggested Mounting Height:**

12" from bottom of unit to floor (305mm).

Not Shown:

5202-D-12

- Model 5202-12 with <sup>1</sup>/2" Projection and 7 1/2" Recess

5202-12-S4 -

Model 5202-12 with stainless steel collar for surface mounting.





## 5203 **Recessed Waste Receptacle**

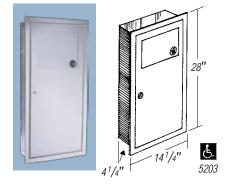
Self-closing panel covers receptacle opening. Removable stainless steel waste container. Capacity: 3 gallon (11.4 L).

#### Wall Opening:

12 3/4" x 26 1/2" x 4 1/4" (324 x 673 x 108 mm)

#### Suggested Mounting Height:

20" from bottom of unit to floor; barrier-free, 18" (510 & 460 mm).



# 5210-E

# **Recessed Roll Paper Towel Dispenser**

Dispenses rolls 8" or 9" wide (205-230 mm) 800 feet long in preset lengths: 21/2", 4" or 5" per stroke (65, 100 or 125 mm).

# Wall Opening:

15 <sup>3</sup>/<sub>4</sub>" x 18 <sup>1</sup>/<sub>2</sub>" x 9 <sup>5</sup>/<sub>8</sub>" (400 x 470 x 245mm)

Not Shown

**5210-E-S6** - Model 5210-E with stainless steel collar for semi-recessing in 4" walls (102 mm).

**5210-E-S9** - Model 5210-E with stainless steel collar for surface mounting.



